Second Grade Writing Prompt

The Polar Express

By

Chris Van Allsburg




Photo Credit: http://www.houghtonmifflinbooks.com/features/thepolarexpress/

We read the story, <u>The Polar Express</u>, to our second graders. We discussed the story. Instead of ending our prompt with the boy going to bed, we had our students pretend they were the little boy and he went with Santa Claus on his trip around the world. In our story web, the students used their senses to tell us:

- 1. what they did
- 2. what they saw
- 3. what they heard
- 4. what they smelled

Author's Note

Kathy and Deb are second grade teachers. Much of our curriculum is done by co-teaching, such as this lesson plan. We are involved in many school committees, such as Universal Design for Learning Team, Student Support Team, Student Improvement Team, Social Committee, and various offices in our School Association.





Authors: Deb Corso Second Grade Teacher dcorso@frontier.k12.in.us www.frontier.k12.in.us/fes www.frontier.k12.in.us/udl

Kathy Hinshaw
Second Grade Teacher
khinshaw@frontier.k12.in.us
www.frontier.k12in.us/fes

765-563-3901 x.2025

www.frontier.k12.in.us/udl 765-563-3901 x.2024

Introduction to This Lesson

Express, to our second graders. We discussed the story. Instead of ending our prompt with the boy going to bed, we had our students pretend they were the little boy and he went with Santa Claus on his trip around the world. In our story web, the students used their senses to tell us:

- 1. what they did
- 2. what they saw
- 3. what they heard
- 4. what they smelled

~Targeted~ Indiana Academic State Standards

Language Arts
2.4.1, 2.4.2, 2.4.3, 2.4.5, 2.5.2, 2.5.5, 2.5.6, 2.6.1, 2.6.2, 2.6.3, 2.6.4, 2.6.7, 2.6.8, 2.6.9

Social Studies 2.3.3

More information on the Indiana Academic State Standards:

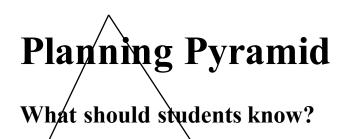
www.indianastandards.org

www.edStandards.org/Standards.html

www.mcrel.org/standards/

www.doe.state.in.us/standards/

National Educational Technology Standards http://www.cnets.iste.org



Some students will know

How to use descriptive words and move through a logical sequence of events.

Most students will know

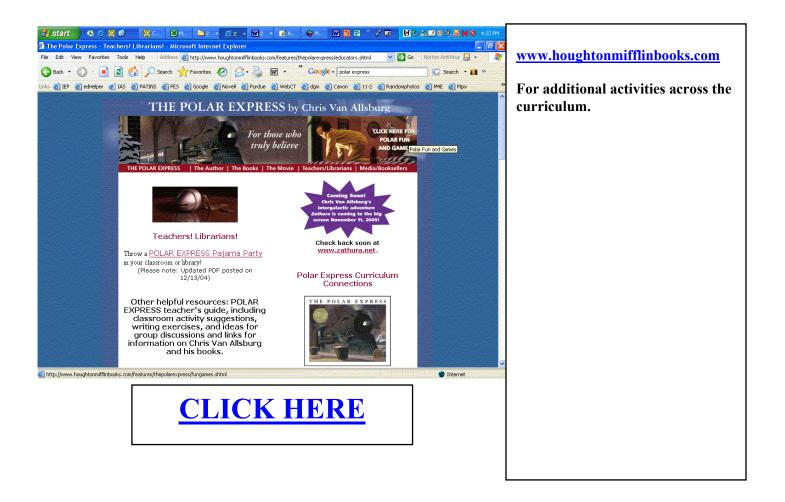
How to proofread their writing, form letters correctly, space words and sentences properly so that writing can be easily read.

All students will know

How to write complete sentences using a subject and verb, capitalization, punctuation correctly spelling words on the word wall.

Teacher/Learner Library

Screen shots and brief descriptions of websites included in this lesson:





Student knowledge is assessed by using the following rubric

Date	
WRITING RUBRIC	
Name and date in right hand corner (5 points) Title is in center (5 points)	
Sentences are complete with correct grammar (20 points)	
Punctuation (10 points)	48 10 10 10 10 10 10 10 10 10 10 10 10 10 10 10 10
Capital letters (10 points)	
Sentences stay on topic (10 points)	
Words have spacing (5 points)	
All word wall words are spelled correctly (10 points)	
Neat handwriting (5 points)	
Content and creativity (20 points)	· <u></u>
TOTAL POINTS AWARDED	8

LEARNING BARRIER	POSSIBLE SOLUTIONS	WEB LINK RESOURCES
Student cannot read	1. Text to Speech Software	
at grade level	2. Utilize Group-Learning	http://www.readplease.com/
	Format to have better readers	
	practice reading out-loud	http://www.freedomscientific.com/LSG/products/wynn.asp
	3. Scan in <u>The Polar Express</u>	
Student has		
difficulty		
comprehending the		
material		
Student has	1. The students will use their	
difficulty mastering	own Spelling Dictionaries	
the vocabulary of the	and the word wall to help	
unit	them find words.	
Student needs the	Text to Speech is easily	
instructional	converted into other	
material in a	Languages, the multiple	
language other than	visual representations of	
English	information is also helpful.	
Student has	Students with slow or sloppy	http://www.donjohnston.com/catalog/cow4000d.htm
difficulty with	handwriting as well as	
handwriting (speed	students who have spelling as	
or accuracy)	a barrier to writing will use	
	Co- Writer Software,	
Student needs	The student will use the	http://www.google.com/
additional challenge	internet to find locations for	http://yhooligans.yahoo.com/
	Santa. Illustrations can also	
	be added.	
Student has	Not needed for this Lesson	
difficulty with		
calculating activities	0.11. 0. 1.5.	
Student needs help	Online Search Engines, great	http://www.google.com/
with conducting	opportunity to teach skills	http://www.dogpile.com/
research	related to online information	http://www.excite.com/
	searching.	http://yahooligans.yahoo.com/
		http://www.kidsclick.org/